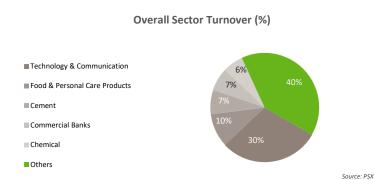
# **MARKET WRAP**

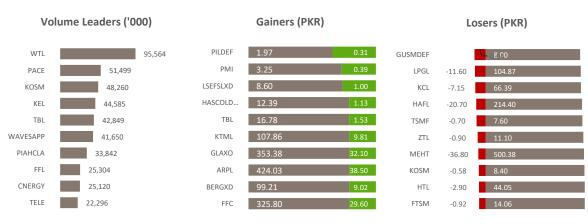


KSE-100 Index		KSE-All Index		KSE-30 Index		KMI-30 Index		KMI-All Index		
	324 mn	<b>1.86%</b>	969 mn	<b>1.55%</b>	105 mn	<b>▲</b> 2.08%	92 mn	<b>1.19%</b>	461 mn	<b>▲</b> 1.52%
	97,328.39	1,781.94	62,132.63	950.46	30,192.44	614.44	146,209.6	1,713.91	42,712.50	638.27

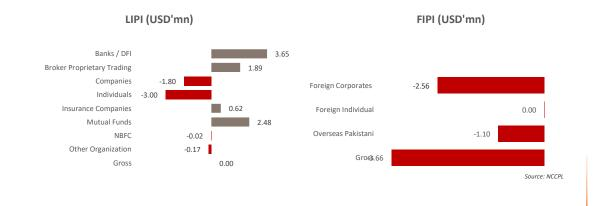
## **Market Summary**

The stock market on Thursday remained extremely bullish throughout the day and concluded the session in the green zone amid positive macroeconomic indicators and projections of a further reduction in key policy rates. The Benchmark KSE-100 index made an intra-day high and low at 97,437.15 (1,890.70 points) and 95,300.21 (-246.24 points) respectively while closed at 97,328.39 by gaining 1,781.94 points. PKR in today's interbank appreciated by Rs 0.0833 against USD and closed at Rs277.9590. The value of shares traded during the day was Rs35.114 billion. Market capitalization stood at around Rs12.523 trillion. Overall, trading volumes for the day decreased to 969.09 million shares compared with Wednesday's tally of 1137 million. WTL was the volume leader with 95.6 million shares, gaining Rs0.1 to close at Rs1.38. It was followed by PACE with 51.5 million shares, gaining Rs0.32 to close at Rs5.81 and KOSM with 48.3 million shares, losing Rs0.58 to close at Rs8.4.





Source: PSX



Abbasi and Company (Private) Limited

# PORTFOLIO INVESTMENTS (SECTOR WISE)



## (USD' mn)

		Cement	Banks	Fertilizer	Food	E&P	ОМС	Power	Tech	Textile	Others	Gross
	Banks / DFI	0.04	0.60	0.95	0.05	0.59	0.12	0.47	-	0.10	0.73	3.65
	Broker Proprietary Trading	0.12	0.11	0.02	0.07	0.98	0.13	-0.27	0.21	0.11	0.40	1.89
	Companies	-0.69	0.09	1.34	0.02	-1.48	-0.33	0.01	-0.02	-0.01	-0.74	-1.80
LIPI	Individuals	0.14	-0.14	-0.80	-0.01	0.52	-0.71	-0.28	-0.21	-0.39	-1.05	-2.93
Portfolio	Insurance Companies	-0.06	0.33	0.15	-0.01	-0.00	-0.03	-0.04	0.01	-0.01	0.26	0.62
	Mutual Funds	0.05	0.23	0.49	0.00	-0.10	0.52	0.33	-0.01	0.13	0.78	2.42
	NBFC	0.00	-0.01	-0.00	-	-0.00	-0.00	0.00	0.00	-0.00	-0.00	-0.02
	Other Organization	0.03	-0.20	-0.09	-0.01	0.10	-0.02	-0.01	-0.02	-0.00	0.06	-0.17
	LIPI Total	-0.36	1.01	2.07	0.11	0.62	-0.31	0.22	-0.05	-0.06	0.42	3.66

## (USD' mn)

		Cement	Banks	Fertilizer	Food	E&P	ОМС	Power	Tech	Textile	Others	Gross
	Foreign Corporates	0.10	-1.00	-1.61	-0.00	-0.09	0.39	-	-	-	-0.34	-2.56
<b>FIPI</b> Portfolio	Foreign Individual	-	-	-0.00	-	-	-	0.00	-0.00	-	-0.00	-0.00
101110110	Overseas Pakistani	0.26	-0.01	-0.46	-0.10	-0.52	-0.08	-0.22	0.05	0.06	-0.08	-1.10
	Total	0.36	-1.01	-2.07	-0.11	-0.62	0.31	-0.22	0.05	0.06	-0.42	-3.66

Source: NCCPL

Abbasi and Company (Private) Limited

# **INSIDER TRANSACTIONS**



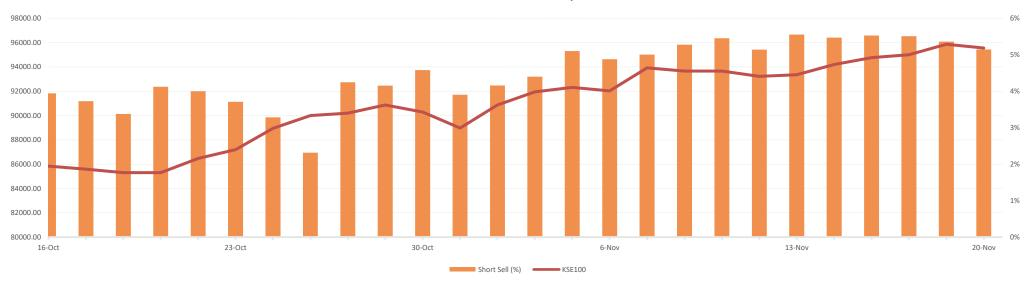
Sr. No.	Transaction Date	Symbol	Insider Name	Designation	Buy	Sell	Avg. Rate	Net Shares	Net Value
1	20/Nov/24	FFC	Fareeha Jahangir	Spouse	1,600	-	295.24	1,600	472,384
2	20/Nov/24	TSBL	Muhammad Shayan Ghayas	Executive Director	807,000	-	10.56	807,000	8,522,670
3	20/Nov/24	MEBL	Syed Tanveer Hussain	Executive	-	500	233.05	-500	-116,525

Abbasi and Company (Private) Limited

# **FUTURES OPEN INTEREST**



## KSE-100 VS % Short Sell Of Total Open Interest



## Wednesday, November 20, 2024

Top 10 Short Sold Scrips	Short Sell Volume ('000)	% Of Open Interest	% Of Free Float	Last Day Short Sell Vol. ('000)	Change (%)
ATRL-NOVB	761	61.48%	1.78%	902	15.6% ▼
ILP-NOVB	123	43.77%	0.04%	26	382.4% ▲
FFBL-NOV	486	42.23%	0.11%	839	-
SEARL-NOV	2,287	38.78%	0.89%	2,280	0.3% ▲
SSGC-NOV	7,037	35.47%	2.28%	7,957	11.6% ▼
FFC-NOV	145	22.97%	0.02%	119	21.7% ▲
PIAHCLA-NOV	4,587	22.43%	2.43%	4,371	4.9% ▲
DGKC-NOV	1,112	20.70%	0.51%	1,103	0.8% ▲
SAZEW-NOVC	260	17.03%	1.23%	265	1.8% ▼
HUMNL-NOV	941	16.55%	0.17%	971	3.1% ▼

# **DISCLAIMER**

This report has been prepared by Abbasi & Company (Private) Limited and is provided for information purposes only. Under no circumstances, this is to be used or considered as an offer to sell or solicitation of any offer to buy. While reasonable care has been taken to ensure that the information contained therein is not untrue or misleading at the time of publication, we make no representation as to its accuracy or completeness and it should not be relied upon as such. From time to time, Abbasi & Company (Private) Limited and or any of its officers or directors may, as permitted by applicable laws, have a position, or otherwise be interested in any transaction, in any securities directly or indirectly subject of this report. This report is provided only for the information of professional advisers who are expected to make their own investment decisions without undue reliance on this report. Investments in capital markets are subject to market risk and Abbasi & Company (Private) Limited accepts no responsibility whatsoever for any direct or indirect consequential loss arising from any use of this report or its contents. In particular, the report takes no account of the investment objectives, financial situation, and needs of investors, who should seek further professional advice or rely upon their own judgment and account of the investment objectives, financial situation, and needs of investors, who should seek further professional advice or rely upon their own judgment and account of the investment objectives, financial situation, and needs of investors, who should seek further professional advice or rely upon their own judgment and account of the investment objectives, financial situation, and needs of investors, who should seek further professional advice or rely upon their own judgment and account of the investment objectives of indexense. In the report are those of Abbasi & Company (Private) Limited as a firm may have business relationships, including investment—The views expressed in this report are those

#### **VALIDITY OF THE PUBLICATION OR REPORT**

The information may be subject to change without notice, its accuracy is not guaranteed, it may be incomplete or condensed and it may not contain all material information concerning the company, jurisdiction or financial instruments referred to in this report. The valuations, opinions, estimates, forecasts, ratings or risk assessments herein constitutes a judgment as of the date of this report and were based upon several estimates and assumptions and are inherently subject to significant uncertainties and contingencies. It can be expected that one or more of the estimates on which the valuations, opinions, estimates, forecasts, ratings or risk assessments were based will not materialize or will vary significantly from actual results. Therefore, the inclusion of the valuations, opinions, estimates, forecasts, ratings or risk assessments described herein is not to be relied upon as a representation and/or warranty by Abbasi & Company (Private) Limited and/or its other associated and affiliated companies. that:

- I. Such valuations, opinions, estimates, forecasts, ratings or risk assessments or their underlying assumptions will be achieved, and
- II. There is any assurance that future results or events will be consistent with any such valuations, opinions, estimates, forecasts, ratings or risk assessments stated therein

## **DEFINITION OF TERMS**

TP	Target Price	DDM	Dividend Discount Model	FCF	Free Cash Flows
FCFE	Free Cash Flows to Equity	FCFF	Free Cash Flows to Firm	DCF	Discounted Cash Flows
PE	Price to Earnings Ratio	PB	Price to Book Ratio	BVPS	Book Value Per Share
EPS	Earnings Per Share	DPS	Dividend Per Share	ROE	Return of Equity
ROA	Return on Assets	SOTP	Sum of the Parts	JPB	Justified Price to Book

Ratings are updated to account for any development impacting the economy/sector/company, changes in analysts' assumptions or a combination of these factors.

#### **VALUATION METHODOLOGY**

To arrive at our Target Price, Abbasi & Company (Private) Limited uses different valuation methods which include:

- I. Discounted Cash Flow Model
- II. Dividend Discount Model
- III. Relative Valuation Model
- IV. Sum of Parts Valuation

### PREPARED BY

Muhammad Umair Javed Phone: (+92) 42 38302028

Ext: 118

Email: umairjaved@abbasiandcompany.com

### RESEARCH DEPARTMENT

6 - Shadman, Lahore Phone: (+92) 42 38302028; Ext: 116, 117 Email: research@abbasiandcompany.com web: www.abbasiandcompany.com

### **HEAD OFFICE**

6 - Shadman, Lahore Phone: (+92) 42 38302028 Email: support@abbasiandcompany.com

web: www.abbasiandcompany.com